About the Occultation

- S73 Rev 167 Saturn rings occultation
 - Ingress only
 - Telemetry OFF, Ranging OFF, 2-way/3-way mode
 - Covered by Madrid and Goldstone
- From Essam Marouf:

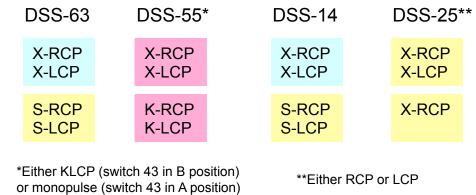
The Rev167 ingress ring occultation will be the first ring occultation in almost two years, and the first of a group of 4 occultations during June-August 2012 specifically designed to sample a whole new range of ring opening angle (~12.5 to 13.5 degrees), while covering complementary range of ring longitudes. The 4 occultations are on Revs 167 to 170. The Rev167 occultation will be the first ring occultation ever to be conducted in 2way and 3-way configurations, using an uplink signal from DSS-63 to provide a reference signal that replaces that provided by the Cassini UltraStable Oscillator (USO) in all previous occultations. Measurements at three radio wavelengths (0.94, 3.6, and 13 cm; Ka-, X-, and S-bands) will be collected at the setting Madrid complex (DSS-63 and DSS-55) and rising Goldstone complex (DSS-14 and DSS-25). The occultations are expected to yield high resolution radial profiles of ring structure, shedding more light on variability of dynamical ring features (waves, wakes, edges, gaps, narrow ringlets, ...) with ring longitude, opning angle, and wavelength. In addition, measurements of the strength and shape of the collective forward scattering function are expected to shed more light on physical properties of multitude of ring features (particle sizes, aggregate sizes or wakes, wake orientation, packing fraction, ring thickness, ...).

DSN Antennas

DSN Coverage

	Pre	BOT	FOI	Post				
12 156	1830	1930	0145	0200	DSS-63 CAS	RS167-RI OCC	5361 2641	1A1
12 156	2015	2145	0145	0200	DSS-55 CAS	RS167-RI OCC	5361 N750	1A1
12 156	2140	2310	0300	0315	DSS-25 CAS	RS167-RI OCC	5361 N748	1A1
12 156	2210	2310	0300	0315	DSS-14 CAS	RS167-RI OCC	5361 1647	1A1

- Receivers scheduled
 - 2 closed-loop receivers per antenna
 - Open-loop receivers (RSRs, WVSRs, VSRs)
 - Open-loop data are prime. Closed-loop data are backup
 - Will need ramp info in closed-loop data for processing
- Antennas Band and Polarization Capabilities



- LCP data are enhancement. Prime are RCP
- Only RCP will be recorded
 - 2-way/3-way and 1-way modes

RSR/VSR/WVSR Assignment

Aseel: VOCA Don: Ops Room Displays

DSS	Operator	Station	Open-loop Receiver	RSR Assignment
63 (2-way)	Elias	rsops1	RSR1	RSR1A -> XRCP RSR1B -> SRCP
63 (1-way)	Danny	rsops3	WVSR1	WVSR1A -> XRCP WVSR1B -> SRCP
55 (2-way)	Elias	rsops1	RSR2	RSR2A -> XRCP RSR2B -> KRCP
55 (1-way)	Danny	rsops3	WVSR2	WVSR2A -> XRCP WVSR2B -> KRCP
14 (2-way)	Don	rsops2	RSR1	RSR1A -> XRCP RSR1B -> SRCP
14 (1-way)	Danny	rsops3	WVSR1	WVSR1A -> XRCP WVSR1B -> SRCP
25 (2-way)	Don	rsops2	RSR2	RSR2A -> XRCP RSR2B -> KRCP
25 (1-way)	Danny	rsops3	WVSR2	WVSR2A -> XRCP WVSR2B -> KRCP

RSSG will be in Ops Room at 11 am on Monday, June 4th (156/1800)

ORTs

ORT on DOY 143-144 (May 22-23) over DSS-63 and DSS-14, X- and S-band 12 143 1615 1715 0215 0230 DSS-63 CAS RS-OCCORT T83PB 5348 1639 1A1 12 144 0030 0130 0315 0330 DSS-14 CAS TP RS166-OCCORT1 5348 1647 1A1

- To verify X- and S-band signals
- X-band signals slightly fluctuating (see power plots)
 - Weather clear at both stations
 - Bias during DSS-63 track, but nothing else to cause fluctuations
 - Was not reported in real-time Didn't look too serious

ORT on DOY 147-148 (May 26-27) over DSS-25, X- and Ka-band 12 147 2300 0030 0930 0945 DSS-25 CAS RS166-OCCORT2 MC 5352 N748 1A1

- Clear, high winds (20-30 mph)
- Station asked if should enable monopulse under such windy conditions
- Aseel looked at old emails about wind & monopulse suggested to enable monopulse ACE OK-d
- Station requested and performed 1-way and 2-way on-point phase cals
- Monopulse worked nominally
 - ~0.5 dB jump in power at mono enabled in 1-way mode. ~1 jump in 2-way mode
 - Signal power was more stable after monopulse was enabled (see power plot)

ORT on DOY 149-150 (May 28-29) over DSS-25, X- and Ka-band

12 149 2245 0015 0915 0930 DSS-25 CAS RS167-OCCORT1 MC 5354 N748 1A1

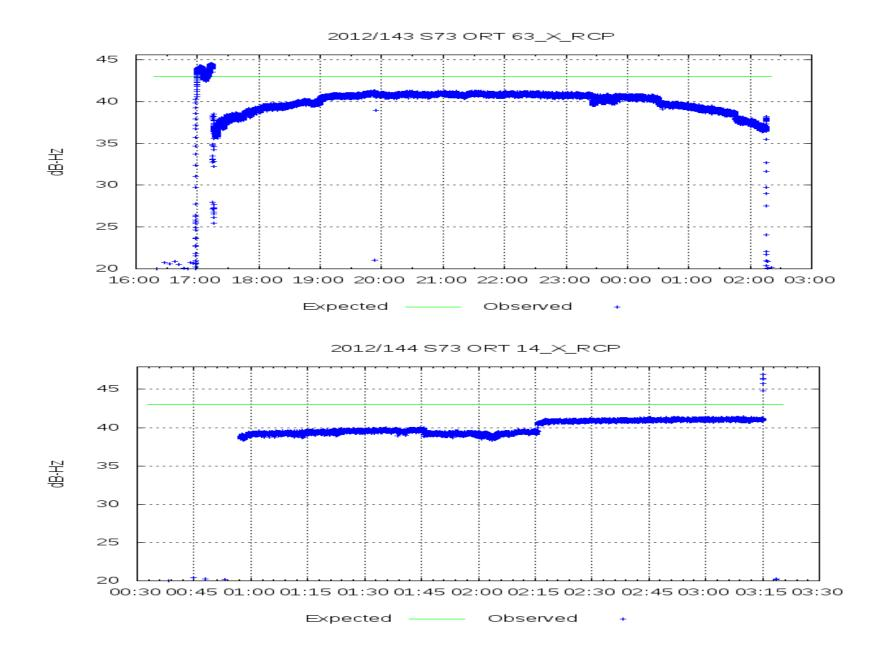
- Nominal
- ~1.5 dB jump in power when monopulse was first enabled

Upcoming

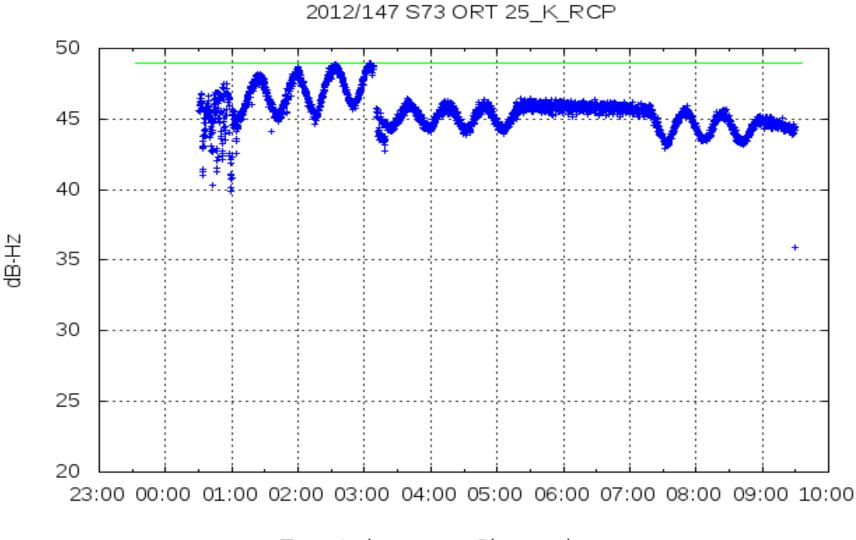
ORT on DOY 153 (June 1) over DSS-55, X- and Ka-band 12 153 1745 1915 0115 0130 DSS-55 CAS RS167-OCCORT3 MC 5358 N750 1A1

DSS-55 Ka-band ORT originally scheduled on DOY 152 was deleted due to scheduling conflicts

Power Plots from DOY 143-144 ORTs



Power Plot from DOY 147-148 ORT



Expected ----- Observed +

Misc

Uplink at DSS-63: 18 kW

- ACE log sometimes shows uplink slightly below 18 kW. What is reason for that?

DKF – May not have accurate AOS/LOS and uplink times

Monopulse

- Was there a change in Tau value at DSS-25?

NOPEs - Equipment Status?

Plan for Cassini Specific 4th Order Pointing Models

- Don to send David pointing data from ORTs

Plan for predicts generation?

- RSS will need uplink predicts

SNT

- Enable X only at DSS-55 and DSS-25 throughout
- Conduct SNT measurements

Open-loop Recording bandwidths

- In the past we used: 1, 16, 50, 100 KHz
- Use the same for 1-way and 2-way/3-way?
 - Note Ka-band 1-way signal may be at edge of 1 KHz bandwidth due to AUX OSC frequency drift
 - Also consider 2-way Ka-band carrier spreading (see plots)

Closed-loop receiver lock-up - Will be intermittent during Ring B

RSR 2-way Carrier Spreading (1, 2, 8, 50 KHz Bandwidths)

